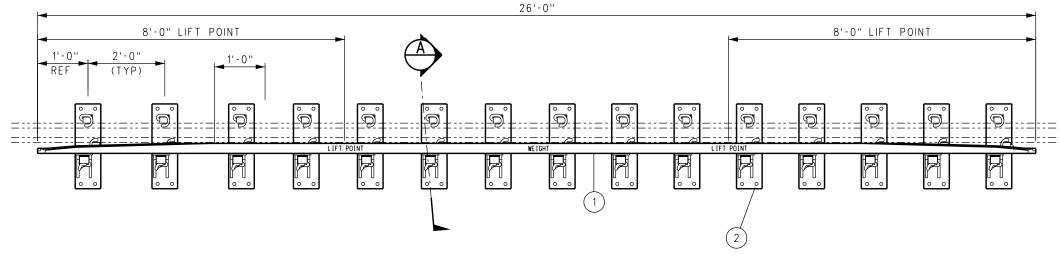
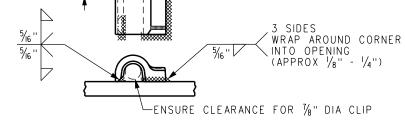


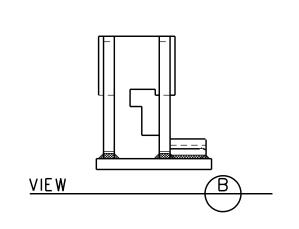
	BILL OF MATERIAL								
TEM	QTY	DESCRIPTION	DWG NO	SCRRA PART NO					
1	1	GUARD BAR, UIC33 1200 SERIES x 26'-0" LONG	-						
2	13	GUARD RAIL PLATE ASSEMBLY, 136 LB RE RAISED 1", STRAIGHT	-						
3	13	H-CLAMP	-						
4	39	CLIP, PANDROL, E2055	-						
5	13	LOCKING BLOCK	-						
6	52	SHIM, 1/8" x 3" X 6"	-						

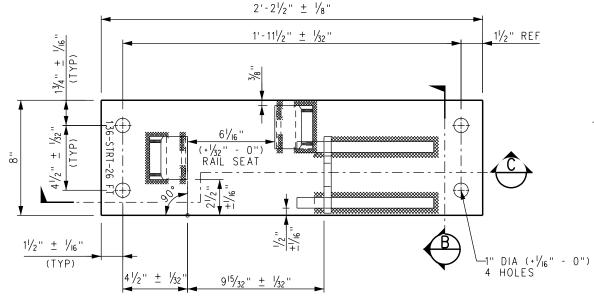




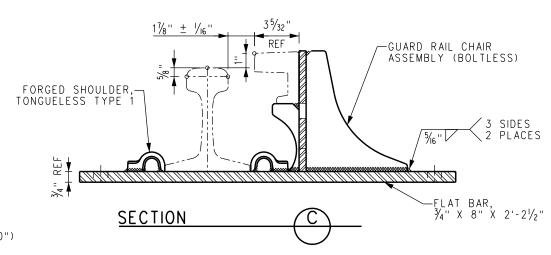
1" BOTH SIDES

FORGED SHOULDER WELDING DETAIL





GUARD RAIL PLATE ASSEMBLY



NOTES:

- 1. PLATE SPACING IS SET FOR SHIPPING ONLY. FINAL PLATE SPACING
- 1. PLATE SPACING IS SET FOR SHIPPING ONLY. FINAL PLATE SPACING IS TO BE DETERMINED BY TIE SPACING AT TIME OF INSTALLATION.

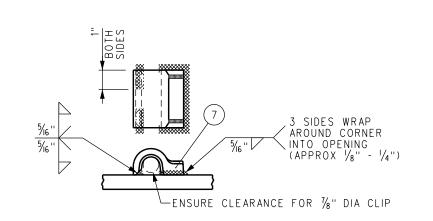
 2. PANDROL SPRING CLIPS (E2055) TO BE INCLUDED IN ASSEMBLY.

 3. LIFT POINTS AND WEIGHT OF ASSEMBLY TO BE MARKED ON HEAD OF WEAR BAR WITH WHITE PAINT.

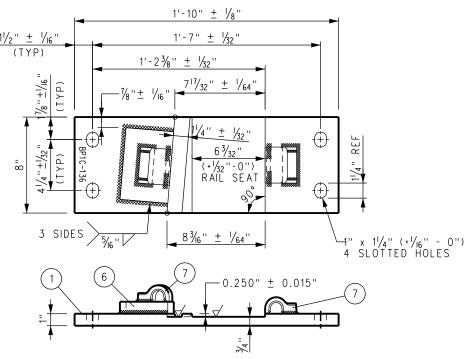
 4. PLATE IS TO BE STAMPED WITH PLATE I.D. WITH 1/2" HIGH
- CHARACTERS AS SHOWN.

 5. GRIND AWAY CORNER OF PANDROL SHOULDER TO CLEAR FOOT OF CHAIR ASSEMBLY.

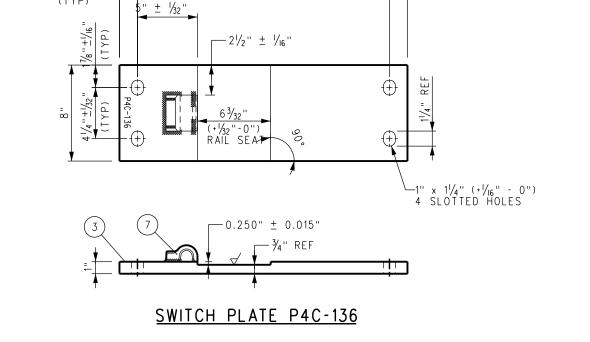
				DRAWN BY: HDR DATE: 03/31/2011	SCRRA ENGINEERING STANDARDS ARE INTENDED FOR SCRRA APPROVED USES ONLY.		ENGINEERING STANDARDS	STANDARD
				/	SCRRA SHALL NOT BE RESPONSIBLE FOR THE ACCURACY OR COMPLETENESS OF	MFTR OI INK	ENGINEERING OF INDIVIDU	2800
				None of a Roa	THE DATA OR INFORMATION CONTAINED HEREIN. THE SELECTION AND USE OF THESE STANDARDS IS THE SOLE RESPONSIBILITY OF THE USER AND SHOULD NOT BE USED.	MEIKULINK	GUARD RAIL ASSEMBLY, STRAIGHT WITH PLATES	NTS
				/ Varet D. Page	WITHOUT CONSULTING A REGISTERED PROFESSIONAL ENGINEER. ALL WARRANTIES			REVISION SHEET
				ASSISIANT DIRECTOR: STANDARDS & DESIGN	AND REPRESENTATIONS OF ANY KIND ARE DISCLAIMED. ANYONE MAKING USE OF THIS INFORMATION AGREES THAT IT ASSUMES ALL LIABILITY ARISING FROM SUCH	SOUTHERN CALIFORNIA REGIONAL RAIL AUTHORITY	26'-0" LONG, BOLTLESS, RAISED 1"	- 1 OF 1
Х	xx-xx-xx	REVISION X	x xx	11) Illiam Daray	MISE NO PART OF THESE STANDARDS SHOULD BE REPRODUCED OR DISTRIBUTED IN		CONCRETE TIES - 136 LB RE RAIL, 17/8" FLANGEWAY	CADD FILE:
REV.	DATE	DESCRIPTION DE	S. ENG.	DIRECTOR OF ENGINEERING AND CONSTRUCTION	ALL RIGHTS RESERVED.	ONE GATEWAY PLAZA, 12TH FLOOR, L. A., CA. 90012		ES2800-50



FORGED SHOULDER WELDING DETAIL

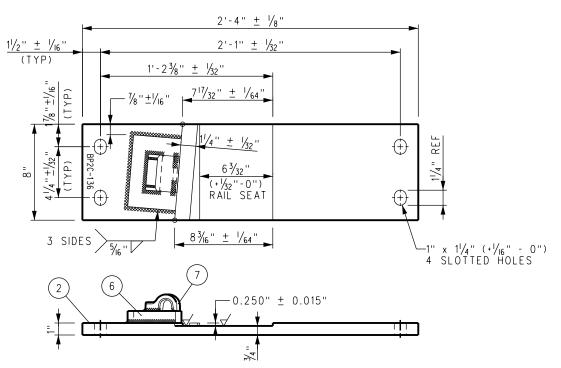


SWITCH PLATE BRACE BP1C-136



2'-0" ± 1/8"

1'-9" ± 1/32"



SWITCH PLATE BRACE BP2C-136

	BILL OF MATERIALS	BILL OF MATERIALS			
ITEM	DESCRIPTION	ITEM	DESCRIPTION		
1	FLAT BAR, ASTM A36, 1" x 8" x 1'-10"	5	RISER FOR ROLLER PLATE, $\frac{1}{4}$ " THICK x 3 $\frac{1}{16}$ " x 6"		
2	FLAT BAR, ASTM A36, 1" x 8" x 2'-4"	6	STOP ASSEMBLY FOR BOLTLESS BRACE, 1" THICK,		
3	FLAT BAR, ASTM A36, 1" x 8" x 2'-0"		CONTINUOUSLY WELDED SHOULDER		
4	FLAT BAR, ASTM A36, 1" x 8" x 2'-9"	7	SHOULDER, PANDROL, FORGED TONGUELESS, TYPE 5		
	DRAWN BY: HDR DATE: 03	/31/2011 SCRRA ENGINEERING ST	TANDARDS ARE INTENDED FOR SCRRA APPROVED USES ONLY.		

Varet D. Page ASSISIANT DIRECTOR: STANDARDS & DESIGN x xx-xx-xx REVISION

DES. ENG.

JOHNA E CHURKERINU SI ANUAKUS ARE INTENDED FOR SCRRA APPROVED USES ONLY.

FOR NON-SCRRA APPROVED USES.

SCRRA SHALL NOT BE RESPONSIBLE FOR THE ACCURACY OR COMPLETENESS OF
THE DATA OR INFORMATION CONTAINED HERRIL. THE SELECTION AND USE OT THESE
STANDARDS IS THE SOLE RESPONSIBILITY OF THE USER AND SHOULD NOT BE USED
WITHOUT CONSULTING A REGISTERED PROFESSIONAL ENGINEER. ALL WARRANTIES
AND REPRESENTATIONS OF ANY KIND ARE DISCLAIMED. ANYONE MAKING USE OF
THIS INFORMATION AGREES THAT IT ASSUMES ALL LIABILITY ARISING FROM SUCH
USE. NO PART OF THESE STANDARDS SHOULD BE REPRODUCED OR DISTRIBUTED IN
ANY FORM OR BY ANY MEANS WITHOUT THE PRIOR WRITTEN PERMISSION OF SCRRA.
ALL RIGHTS RESERVED.

METROLINK

SOUTHERN CALIFORNIA REGIONAL RAIL AUTHORITY ONE GATEWAY PLAZA, 12TH FLOOR, L. A., CA. 90012

	2'-9" ± 1/8"
1 ½" ± 1/16" ►	2'-6" ± 1/32"
	1'-23/8" ± 1/32"
"9//="8/ (TYP)	7 ¹⁷ / ₃₂ " ± ¹ / ₆₄ " 6 ¹ / ₃₂ " ± ¹ / ₃₂ " 3 ¹ / ₂ " (+ ¹ / ₁₆ " - 0")
8" 4 /4 " ± //32 " (TYP)	1/4" ± 1/32" 6 3/32" (+)/32"-0") RAIL SEAT
3 SIDE	1 4 \ 1
=	0.025" ± 0.015" 0.250" ± 0.015" 3/4" REF

SWITCH ROLLER PLATE 10-TRIC

NOTES:

- I.D. CHARACTERS TO BE ½" MINIMUM HEIGHT CLEARLY STAMPED AS SHOWN.
 WELDS TO BE DRESSED FLUSH WITH SHOULDER & NOT TO PROTRUDE INTO RAIL SEAT.
- 3. SLOTTED HOLE CENTERS ARE INDICATED ON DRAWING.

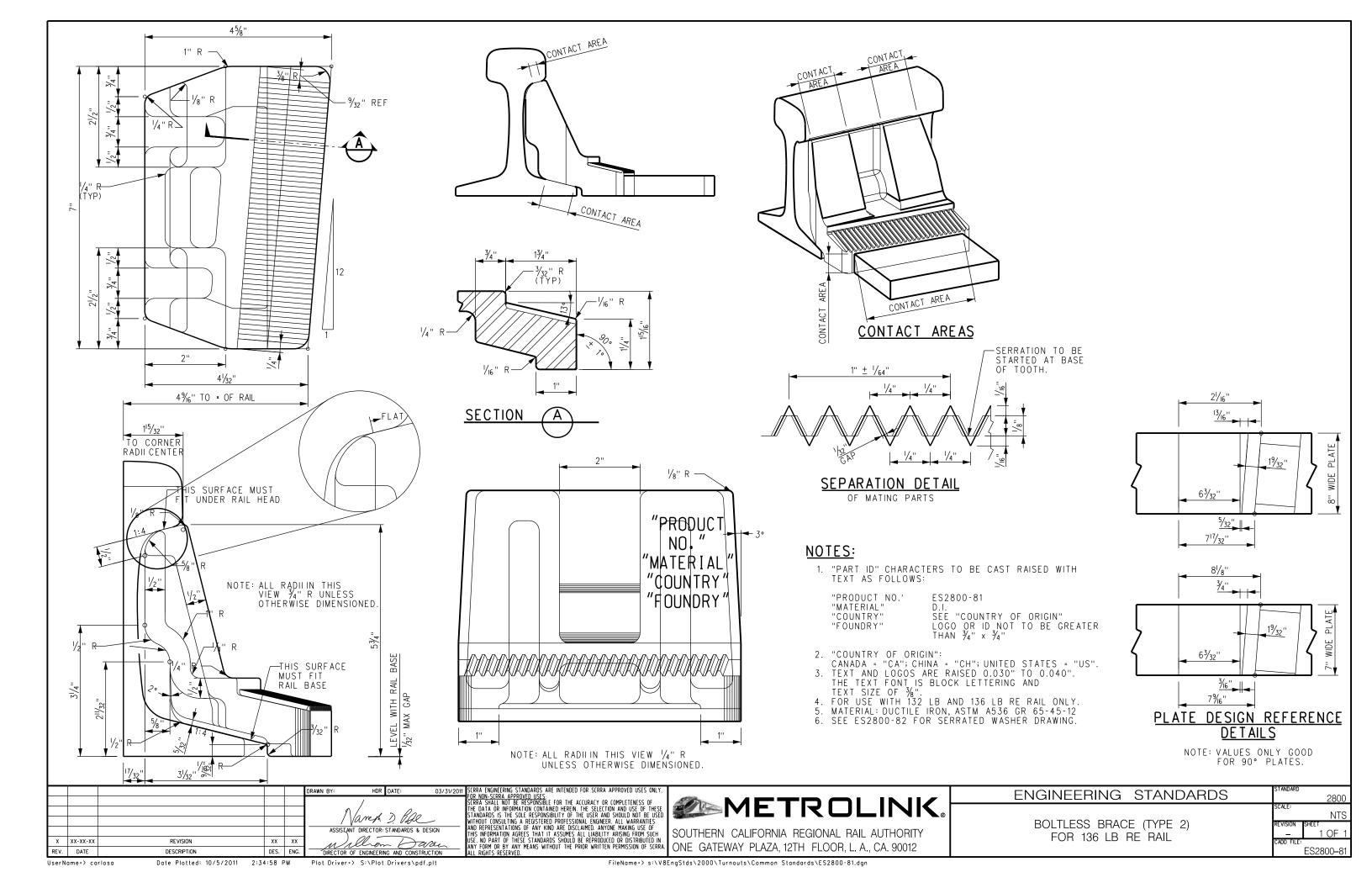
SWITCH PLATES BRACES BP1C AND BP2C, PLATE P4C-136 AND ROLLER PLATE 10-TRLC FOR 136 LB RE CONCRETE TIE TURNOUT

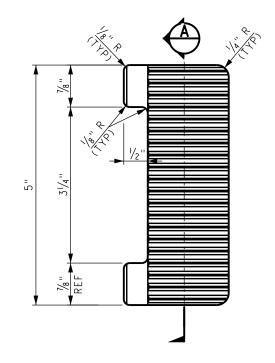
ENGINEERING STANDARDS

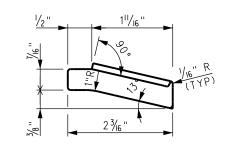
2800 NTS 1 OF 1 ES2800-80

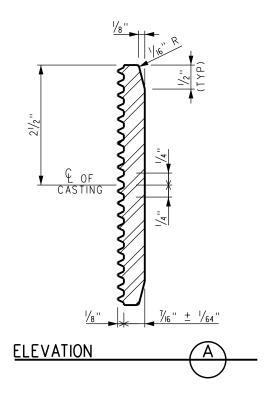
REV. DATE

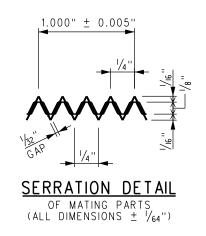
DESCRIPTION














NOTES:

- MATERIAL DUCTILE IRON ASTM Gr 536-G 65-45-12 OR ACCEPTABLE ALTERNATE AISI/SAE 1020
 PARTS TO BE CAST INDENTED WITH TEXT ES2800-82.

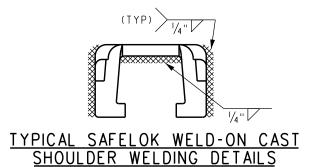
				DRAWN BY: HDR DATE: 03/31/2011	SCRRA ENGINEERING STANDARDS ARE INTENDED FOR SCRRA APPROVED USES ONLY.		ENGINEERING STANDARDS	STANDARD
					SCRRA SHALL NOT BE RESPONSIBLE FOR THE ACCURACY OR COMPLETENESS OF		ENGINEERING STANDARDS	2800
				0/	THE DATA OR INFORMATION CONTAINED HEREIN. THE SELECTION AND USE OF THESE STANDARDS IS THE SOLE RESPONSIBILITY OF THE LISER AND SHOULD NOT BE LISED.	METROLINIK		SCALE:
					WITHOUT CONSULTING A REGISTERED PROFESSIONAL ENGINEER. ALL WARRANTIES			REVISION SHEET
				ASSISTANT DIRECTOR: STANDARDS & DESIGN	AND REPRESENTATIONS OF ANY KIND ARE DISCLAIMED. ANYONE MAKING USE OF THIS INFORMATION AGREES THAT IT ASSUMES ALL LIABILITY ARISING FROM SUCH	SOUTHERN CALIFORNIA REGIONAL RAIL AUTHORITY	SERRATED WASHER FOR BOLTLESS BRACE	- 1 OF 1
Х	xx-xx-xx	REVISION XX	XX	u) ellem Dara-	MIICE NO DADT OF THECE CTANDADDS CHOULD BE DEDDODUCED OD DISTDIRITED IN			CADD FILE:
REV	. DATE	DESCRIPTION DES.	ENG.	DIRECTOR OF ENGINEERING AND CONSTRUCTION	ALL RIGHTS RESERVED.	ONE GATEWAY PLAZA, 12TH FLOOR, L. A., CA. 90012		ES2800-82

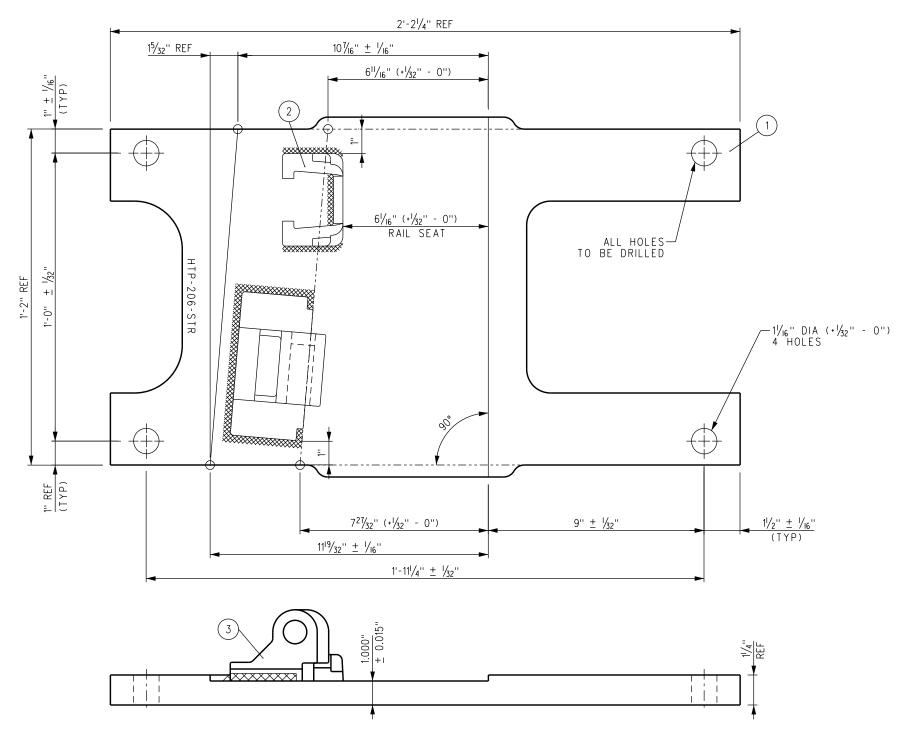
NOTE:

- 1. I.D. CHARACTERS TO BE 3/8" MINIMUM HEIGHT CLEARLY
- STAMPED AS SHOWN.

 2. SLOTTED HOLE CENTERS ARE INDICATED ON DRAWING.

	BILL OF MATERIAL							
ITEM	QTY FOR HTP-206-STR	DESCRIPTION	DWG NO	SCRRA PART NO				
1	1	BURNED SWITCH PLATE, 1¼" THICK	-					
2	1	SAFELOK SHOULDER	-					
3	1	LV BRACE RETENTION BLOCK	-					





HTP-206-STR

					DRAWN	BY: HDR	DATE:	03/3
						/		
						1/2	2 6	200
						/ Vares	2. 0	HL_
						ASSISTANT DIRECTOR	STANDAR	DS & DESIGN
Х	xx-xx-xx	REVISION	XX	XX		u) eller	- L) wan
REV.	DATE	DESCRIPTION	DES.	ENG.	ľ	DIRECTOR OF ENGINEER	ING AND (CONSTRUCTION

O3/31/2011 SCRRA ENGINEERING STANDARDS ARE INTENDED FOR SCRRA APPROVED USES ONLY.

FOR NON-SCRRA APPROVED USES.

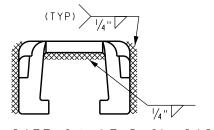
SCRRA SHALL NOT BE RESPONSIBLE FOR THE ACCURACY OR COMPLETENESS OF THE DATA OR INFORMATION CONTAINED HEREIN. THE SELECTION AND USE OF THESE STANDARDS IS THE SOLE RESPONSIBILITY OF THE USER AND SHOULD NOT BE USED WITHOUT CONSULTING A REGISTERED PROFESSIONAL ENGINEER. ALL WARRANTIES SIGN THIS INFORMATION AGREES THAT IT ASSUMES ALL LIABILITY ANYONE MAKING USE OF THIS INFORMATION AGREES THAT IT ASSUMES ALL LIABILITY ANSING FROM SUCH USE. NO PART OF THESE STANDARDS SHOULD BE REPRODUCED OR DISTRIBUTED IN ANY FORM OR BY ANY MEANS WITHOUT THE PRIOR WRITTEN PERMISSION OF SCRRA.

ALL RIGHTS RESERVED.

METROLINK

SOUTHERN CALIFORNIA REGIONAL RAIL AUTHORITY ONE GATEWAY PLAZA, 12TH FLOOR, L. A., CA. 90012

ENGINEERING STANDARDS	STANDARD 280
SWITCH PLATES FOR HOLLOW STEEL TIES, 136 LB RE RAIL	SCALE: NT REVISION SHEET - 1 OF
PLATE HTP-206-STR NO SKEW LV BRACE	CADD FILE: FS2800-9

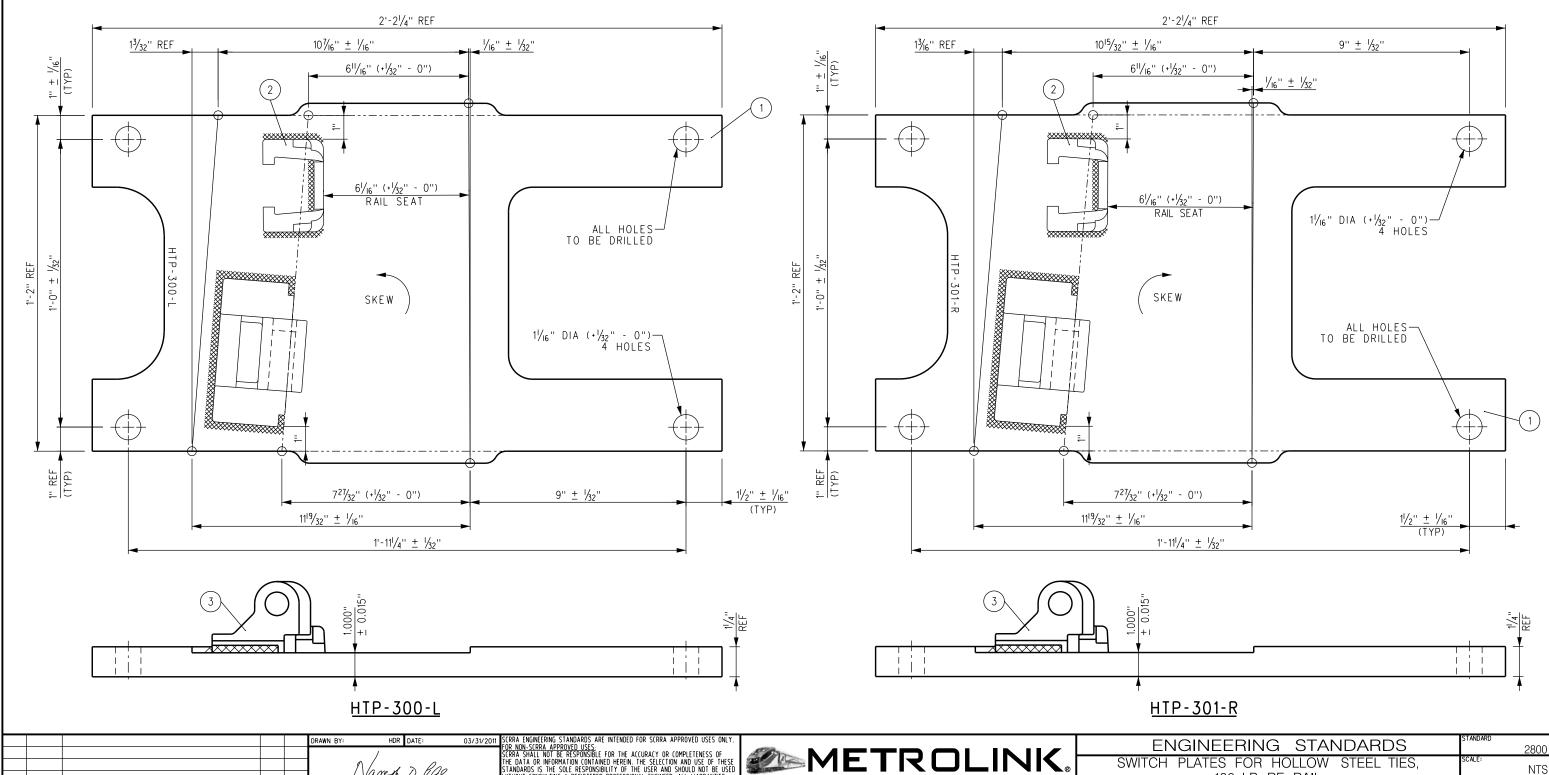


TYPICAL SAFELOK WELD-ON CAST SHOULDER WELDING DETAILS

	BILL OF MATERIAL							
ITEM	QTY FOR HTP-300-L	QTY FOR HTP-301-R	DESCRIPTION	DWG NO	SCRRA PART NO			
1	1	1	BURNED SWITCH PLATE, 11/4" THICK	-				
2	1	1	SAFELOK SHOULDER	-				
3	1	1	LV BRACE RETENTION BLOCK	-				

NOTE:

- 1. I.D. CHARACTERS TO BE 5/8" MINIMUM HEIGHT CLEARLY STAMPED AS SHOWN.
- 2. SLOTTED HOLE CENTERS ARE INDICATED ON DRAWING.



								DRAWN BY:	HDR	DATE:	03/31/2011
L									/		
								I	1/2 /	26	200
								/	Vares	2. Va	H
								ASSISTA	NT DIRECTOR:	STANDARD	IS & DESIGN
	Х	XX-XX-XX		REVISION		XX	XX	1 11)	llen	F) wan
R	EV.	DATE		DESCRIPTION		DES.	ENG.	DIRECTOR	OF ENGINEERIN	NG AND CO	
Us	erNo	nme=> co	rlosa	Date Platted:	10/5/2011	2:34:59	РМ	Plot Driver	> S:\Plot	Drivers	\ndf nlt

SCRRA ENGINEERING STANDARDS ARE INTENDED FOR SCRRA APPROVED USES ONLY.

FOR NON-SCRRA APPROVED USES.

SCRRA SHALL NOT BE RESPONSIBLE FOR THE ACCURACY OR COMPLETENESS OF
THE DATA OR INFORMATION CONTAINED HEREIN. THE SELECTION AND USE OF THESE
STANDARDS IS THE SOLE RESPONSIBILITY OF THE USER AND SHOULD NOT BE USED
WITHOUT CONSULTING A REGISTERED PROFESSIONAL ENGINEER. ALL WARRANTIES
AND REPRESENTATIONS OF ANY KIND ARE DISCLAMED. ANYONE MAKING USE OF
THIS INFORMATION AGREES THAT IT ASSUMES ALL LIBBILITY ARISING FROM SUCH
USE. NO PART OF THESE STANDARDS SHOULD BE REPRODUCED OR DISTRIBUTED IN
ANY FORM OR BY ANY MEANS WITHOUT THE PRIOR WRITTEN PERMISSION OF SCRRA.
ALL RIGHTS RESERVED.

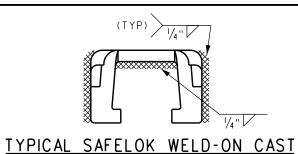
METROLINK

SOUTHERN CALIFORNIA REGIONAL RAIL AUTHORITY ONE GATEWAY PLAZA, 12TH FLOOR, L. A., CA. 90012

SWITCH PLATES FOR HOLLOW STEEL TIES, 136 LB RE RAIL PLATES HTP-300-L & HTP-301-R 1/16" SKEW LV BRACE

1 OF 1

ES2800-91



NOTE:

2

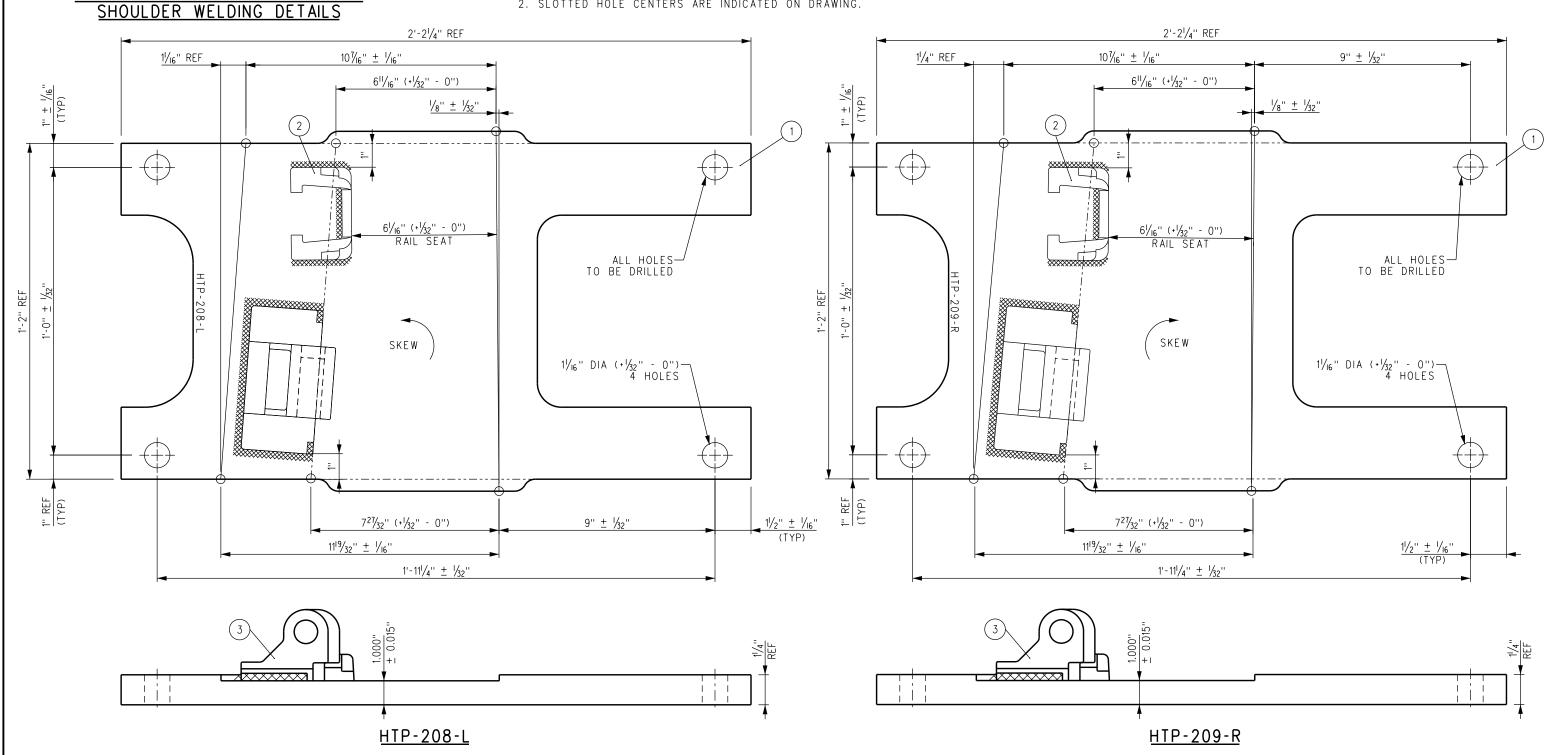
ITEM

1. I.D. CHARACTERS TO BE 5/8" MINIMUM HEIGHT CLEARLY STAMPED AS SHOWN.

QTY FOR HTP-209-R

QTY FOR HTP-208-L

2. SLOTTED HOLE CENTERS ARE INDICATED ON DRAWING.



							DRAWN BY:	HDR	DATE:	03/31/2011	SCR
								/			SCF
							A.	/ ,	~ Pa	_	THE
							/ V	aren	2. THE		WIT
							ASSISTANT	DIRECTOR:	STANDARDS &	DESIGN	AN[
Х	xx-xx-xx	RI	EVISION		XX	XX	11/12	Olian		wan	FOR SCR THE STA WIT AND THI USE AN
REV.	DATE	DES	SCRIPTION		DES.	ENG.	DIRECTOR OF	ENGINEERIN		TRUCTION	ALL
UserN	UserName=> carlosa Date Plotted: 10/5/2011 2:3					M	Plot Driver=>	S:\Plot	Drivers\p	df.plt	

SCRRA ENGINEERING STANDARDS ARE INTENDED FOR SCRRA APPROVED USES ONLY. FOR NON-SCRRA APPROVED USES SCRRA STAIL NOT BE RESPONSIBLE FOR THE ACCURACY OR COMPLETENESS OF THE DATA OR INFORMATION CONTAINED HEREIN. THE SELECTION AND USE OF THESE STANDARDS IS THE SOLE RESPONSIBILITY OF THE USER AND SHOULD NOT BE USED WITHOUT CONSULTING A REGISTERED PROFESSIONAL ENGINEER. ALL WARRANTIES AND REPRESENTATIONS OF ANY KIND ARE DISCLAIMED. ANYONE MAKING USE OF THIS INFORMATION AGREES THAT IT ASSUMES ALL LIBBILITY ARRISING FROM SUCH USE. NO PART OF THESE STANDARDS SHOULD BE REPRODUCED OR DISTRIBUTED IN ANY FORM OR BY ANY MEANS WITHOUT THE PRIOR WRITTEN PERMISSION OF SCRRA. ALL RIGHTS RESERVED.

METROLINK

BILL OF MATERIAL

BURNED SWITCH PLATE, 11/4" THICK

LV BRACE RETENTION BLOCK

DESCRIPTION

SAFELOK SHOULDER

SOUTHERN CALIFORNIA REGIONAL RAIL AUTHORITY ONE GATEWAY PLAZA, 12TH FLOOR, L. A., CA. 90012

ENGINEERING STANDARDS SWITCH PLATES FOR HOLLOW STEEL TIES, 136 LB RE RAIL PLATES HTP-208-L AND HTP-209-R 1/8" SKEW LV BRACE ES2800-92

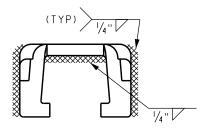
SCRRA

PART NO

NTS

1 OF 1

DWG NO

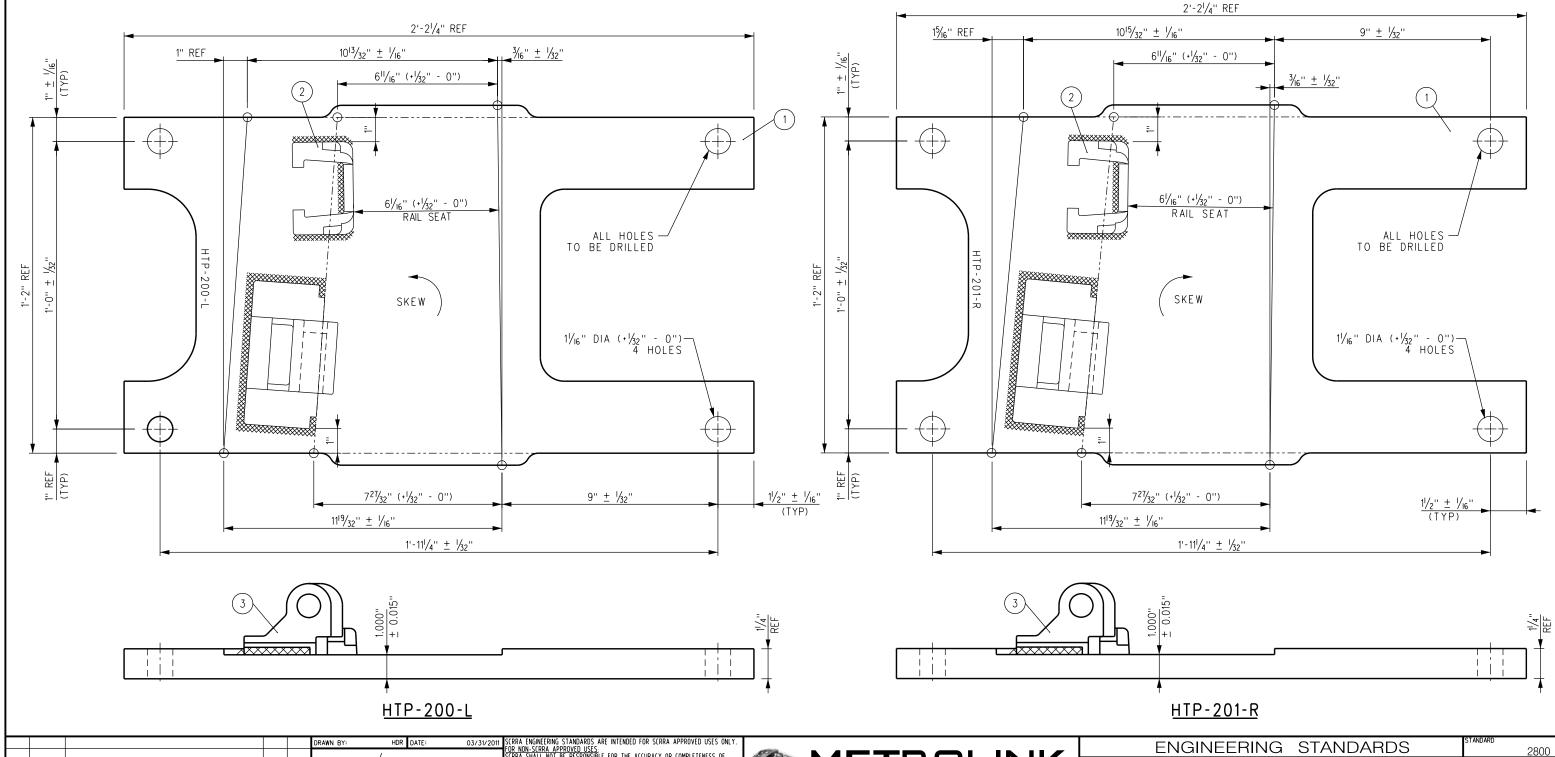


TYPICAL SAFELOK WELD-ON CAST SHOULDER WELDING DETAILS

	BILL OF MATERIAL							
ITEM	QTY FOR HTP-200-L	QTY FOR HTP-201-R	DESCRIPTION	DWG NO	SCRRA PART NO			
1	1	1	BURNED SWITCH PLATE, 11/4" THICK	-				
2	1	1	SAFELOK SHOULDER	-				
3	1	1	LV BRACE RETENTION BLOCK	-				

NOTE:

- 1. I.D. CHARACTERS TO BE 5/8" MINIMUM HEIGHT CLEARLY STAMPED AS SHOWN.
- 2. SLOTTED HOLE CENTERS ARE INDICATED ON DRAWING.



							DRAWN BY:	HDR	DATE:	03/31/2011	SCR
								/			SCF
							A.	/ ,	~ Pa		THE
							/ V	ares	2. Tolk		WIT
							ASSISTANT	DIRECTOR:	STANDARDS &	DESIGN	AN[
Х	xx-xx-xx	RE	EVISION		XX	XX	11/12	Olian		wan	FOR SCR THE STA WIT AND THE USE AN
REV.	DATE	DES	CRIPTION		DES.	ENG.	DIRECTOR OF	ENGINEERIN		TRUCTION	ALL
UserN	lame⇒ ca	rlosa Date	Plotted: 10/5/2011	2:35	5:00 F	M	Plot Driver=>	S:\Plot	Drivers\p	df.plt	

SCRRA ENGINEERING STANDARDS ARE INTENDED FOR SCRRA APPROVED USES ONLY. FOR NON-SCRRA APPROVED USES SCRRA STAIL NOT BE RESPONSIBLE FOR THE ACCURACY OR COMPLETENESS OF THE DATA OR INFORMATION CONTAINED HEREIN. THE SELECTION AND USE OF THESE STANDARDS IS THE SOLE RESPONSIBILITY OF THE USER AND SHOULD NOT BE USED WITHOUT CONSULTING A REGISTERED PROFESSIONAL ENGINEER. ALL WARRANTIES AND REPRESENTATIONS OF ANY KIND ARE DISCLAIMED. ANYONE MAKING USE OF THIS INFORMATION AGREES THAT IT ASSUMES ALL LIBBILITY ARRISING FROM SUCH USE. NO PART OF THESE STANDARDS SHOULD BE REPRODUCED OR DISTRIBUTED IN ANY FORM OR BY ANY MEANS WITHOUT THE PRIOR WRITTEN PERMISSION OF SCRRA. ALL RIGHTS RESERVED.

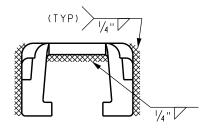
METROLINK

SOUTHERN CALIFORNIA REGIONAL RAIL AUTHORITY ONE GATEWAY PLAZA, 12TH FLOOR, L. A., CA. 90012

SWITCH PLATES FOR HOLLOW STEEL TIES, 136 LB RE RAIL PLATES HTP-200-L AND HTP-201-R 3/16" SKEW LV BRACE ES2800-93

NTS

1 OF 1

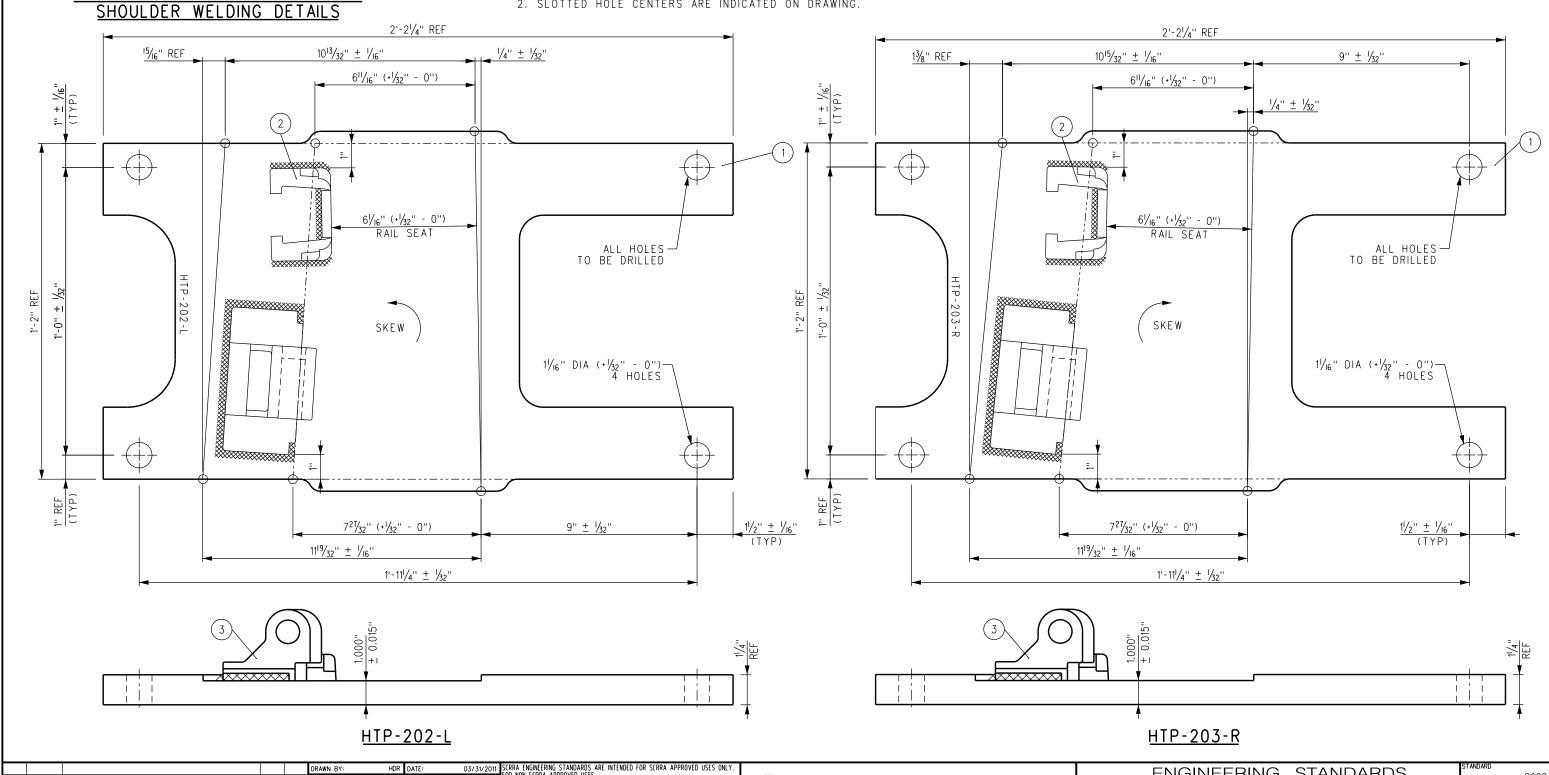


TYPICAL SAFELOK WELD-ON CAST

BILL OF MATERIAL SCRRA DESCRIPTION ITEM QTY FOR HTP-202-L QTY FOR HTP-203-R DWG NO PART NO BURNED SWITCH PLATE, 11/4" THICK 2 SAFELOK SHOULDER LV BRACE RETENTION BLOCK 3

NOTE:

- 1. I.D. CHARACTERS TO BE 5/8" MINIMUM HEIGHT CLEARLY STAMPED AS SHOWN.
- 2. SLOTTED HOLE CENTERS ARE INDICATED ON DRAWING.



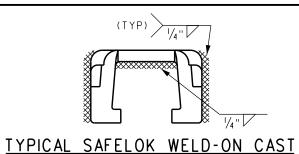
					DRAWN BY:	HDR I	DATE:	03/31/2011	SCI
						/			F <u>O</u> SC TH
					Λ	/	> 00		TH
					l / /	aren.). Vafil		ST WI
					ASSISIANT	DIRECTOR: S	TANDARDS 8	& DESIGN	AN Th
Х	xx-xx-xx	REVISION	XX	XX	11/1.	llam		wan	US AN
REV.	DATE	DESCRIPTION	DES.	ENG.	DIRECTOR OF	FENGINEERING	$\overline{}$	STRUCTION	AN AL
Hearklane - Vacalage		alana Daka Diakkadi 107573	0.011 2.75.00 [211	Diet Delines V	C.V.DI.A.L.I)	. al 6 . a. 1 &	

SCRRA ENGINEERING STANDARDS ARE INTENDED FOR SCRRA APPROVED USES ONLY. FOR NON-SCRRA APPROVED USES ONLY. FOR NON-SCRRA APPROVED USES SCRRA STALL NOT BE RESPONSIBLE FOR THE ACCURACY OR COMPLETENESS OF THE DATA OR INFORMATION CONTAINED HEREIN. THE SELECTION AND USE OF THESE STANDARDS IS THE SOLE RESPONSIBILITY OF THE USER AND SHOULD NOT BE USED WITHOUT CONSULTING A REGISTERED PROFESSIONAL ENGINEER. ALL WARRANTIES AND REPRESENTATIONS OF ANY KIND ARE DISCLAIMED. ANYONE MAKING USE OF THIS INFORMATION AGREES THAT IT ASSUMES ALL LIBBILITY ARISING FROM SUCH USE. NO PART OF THESE STANDARDS SHOULD BE REPRODUCED OR DISTRIBUTED IN ANY FORM OR BY ANY MEANS WITHOUT THE PRIOR WRITTEN PERMISSION OF SCRRA. ALL RIGHTS RESERVED.

METROLINK

SOUTHERN CALIFORNIA REGIONAL RAIL AUTHORITY ONE GATEWAY PLAZA, 12TH FLOOR, L. A., CA. 90012

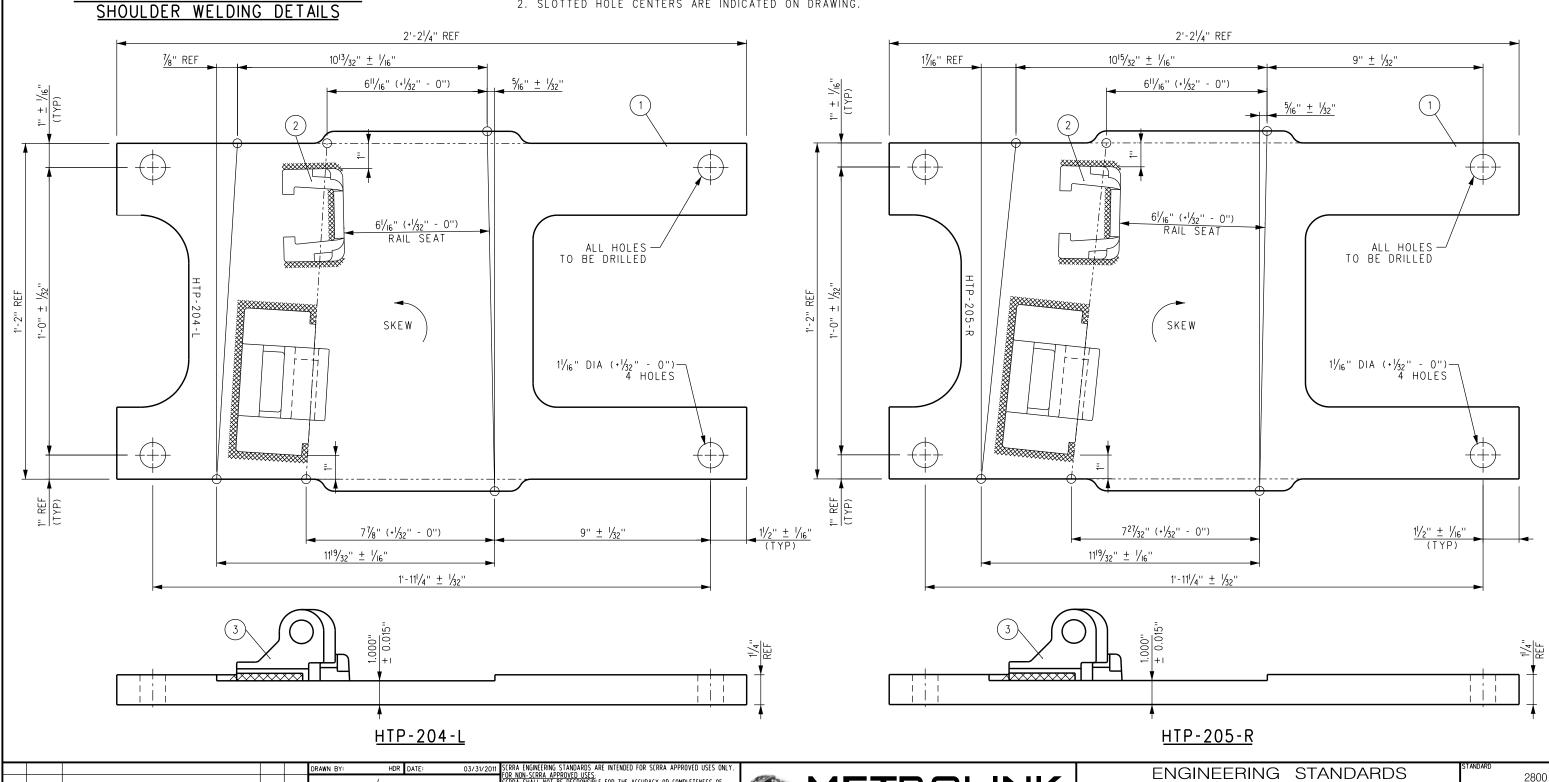
ENGINEERING STANDARDS SWITCH PLATES FOR HOLLOW STEEL TIES, 136 LB RE RAIL PLATES HTP-202-L AND HTP-203-R 1/4" SKEW LV BRACE



BILL OF MATERIAL SCRRA ITEM QTY FOR HTP-204-L QTY FOR HTP-205-R DESCRIPTION DWG NO PART NO BURNED SWITCH PLATE, 11/4" THICK 2 SAFELOK SHOULDER LV BRACE RETENTION BLOCK 3

NOTE:

- 1. I.D. CHARACTERS TO BE 5/8" MINIMUM HEIGHT CLEARLY STAMPED AS SHOWN.
- 2. SLOTTED HOLE CENTERS ARE INDICATED ON DRAWING.



					DRAWN BY:	HDR	DATE:	03/31/2011
						/		
					1 /	,	~ 000	
					1 / Va	rep	2. THE	_
					ASSISIANT (IRECTOR:	STANDARDS & DE	SIGN
Х	xx-xx-xx	REVISION	XX	xx	1 11/18	lan	Da	an
REV.	DATE	DESCRIPTION	DES.	ENG.	DIRECTOR OF	NGINEERI	NG AND CONSTRU	

SCRRA ENGINEERING STANDARDS ARE INTENDED FOR SCRRA APPROVED USES ONLY.

FOR NON-SCRRA APPROVED USES.

SCRRA SHALL NOT BE RESPONSIBLE FOR THE ACCURACY OR COMPLETENESS OF
THE DATA OR INFORMATION CONTAINED HEREIN. THE SELECTION AND USE OF THESE
STANDARDS IS THE SOLE RESPONSIBILITY OF THE USER AND SHOULD NOT BE USED
WITHOUT CONSULTING A REGISTERED PROFESSIONAL ENGINEER. ALL WARRANTIES
AND REPRESENTATIONS OF ANY KIND ARE DISCLAMED. ANYONE MAKING USE OF
THIS INFORMATION AGREES THAT IT ASSUMES ALL LIBBILITY ARISING FROM SUCH
USE. NO PART OF THESE STANDARDS SHOULD BE REPRODUCED OR DISTRIBUTED IN
ANY FORM OR BY ANY MEANS WITHOUT THE PRIOR WRITTEN PERMISSION OF SCRRA.
ALL RIGHTS RESERVED.

METROLINK

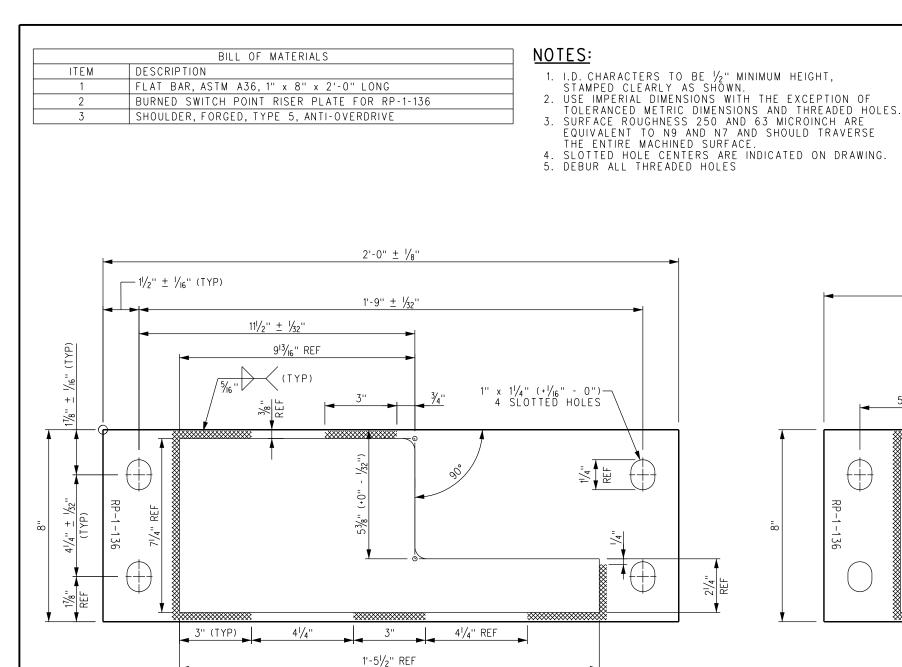
SOUTHERN CALIFORNIA REGIONAL RAIL AUTHORITY ONE GATEWAY PLAZA, 12TH FLOOR, L. A., CA. 90012

SWITCH PLATES FOR HOLLOW STEEL TIES, 136 LB RE RAIL PLATES HTP-204-L AND HTP-205-R 5/16" SKEW LV BRACE

NTS

1 OF 1

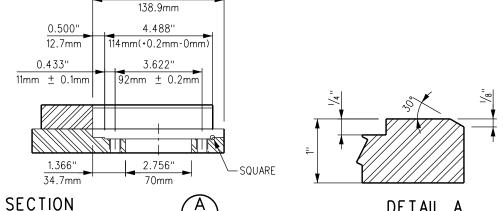
ES2800-95



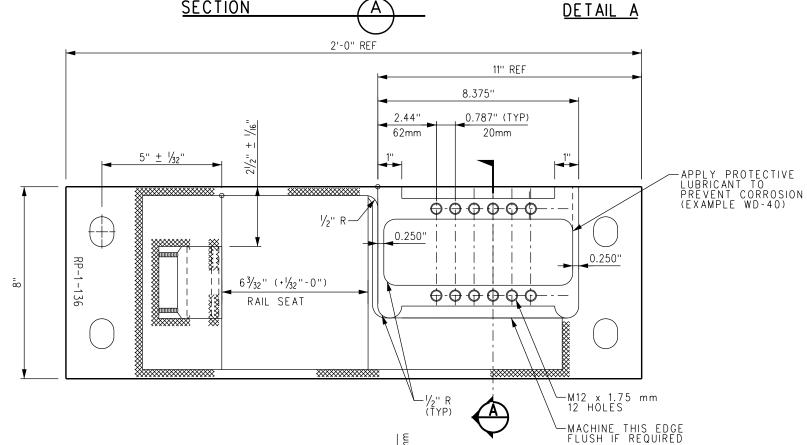
Ē	<u> </u>	<u> L </u>	<u>) ·</u>					
	1	ΙD	CHADACTERS	TΛ	DE	17.0	MILMILM	петоп.

- MINIMUM HEIGHT,

- SLOTTED HOLE CENTERS ARE INDICATED ON DRAWING.



5.470"

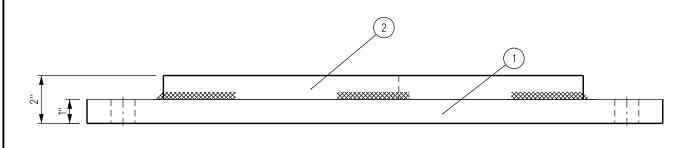


0.1mm

1/8" R -MIN

1/8" R -MIN

15/16"



SWITCH ROLLER PLATE RP-1-136 W/O ROLLER WELDING & PUNCHING DETAILS

SWITCH ROLL	ER PLATE	RP-1-136
W/O ROLLER	MACHINING	DETAILS

SEE DETAIL A

0.250" ± 0.015"

MAX 0.010" OUTWARD FROM

EDGE OF TOP PLATE

				DRAWN BY:	HDR	DATE:	03/31/2011
					/		03/31/2011
				n /	· .	~ Pa	
				/ Va	resh	2. Toll	_
				ASSISIANT I	DIRECTOR:	STANDARDS & DES	
xx-xx-xx	REVISION	XX	XX	11/16	Um.	- 100	۰
DATE	DESCRIPTION	DES.	ENG.	DIRECTOR OF	ENGINEERIN		
				XX-XX-XX REVISION XX XX	XX-XX-XX REVISION XX XX WAL	XX-XX-XX REVISION XX XX Willow	ASSISTANT DIRECTOR: STANDARDS & DES XX-XX-XX REVISION XX XX XX XX XX XX XX XX XX

SCRRA ENGINEERING STANDARDS ARE INTENDED FOR SCRRA APPROVED USES ONLY.

OR NON-SCRRA APPROVED USES:

SCRRA SHALL NOT BE RESPONSIBLE FOR THE ACCURACY OR COMPLETENESS OF

THE DATA OR INFORMATION CONTAINED HEREIN. THE SELECTION AND USE OF THESE

STANDARDS IS THE SOLE RESPONSIBILITY OF THE USER AND SHOULD NOT BE USED

WITHOUT CONSULTING A REGISTERED PROFESSIONAL ENGINEER. ALL WARRANTIES

WITHOUT CONSULTING A REGISTERED PROFESSIONAL ENGINEER. ALL WARRANTIES

HIS INFORMATION AGREES THAT IT ASSUMES ALL LIABILITY ARISING FROM SUCH

ISE. NO PART OF THESE STANDARDS SHOULD BE REPRODUCED OR DISTRIBUTED IN

INFORMATION AGREES THAT IT ASSUMES ALL LIABILITY ARISING FROM SUCH

ISE. NO PART OF THESE STANDARDS SHOULD BE REPRODUCED OR DISTRIBUTED IN

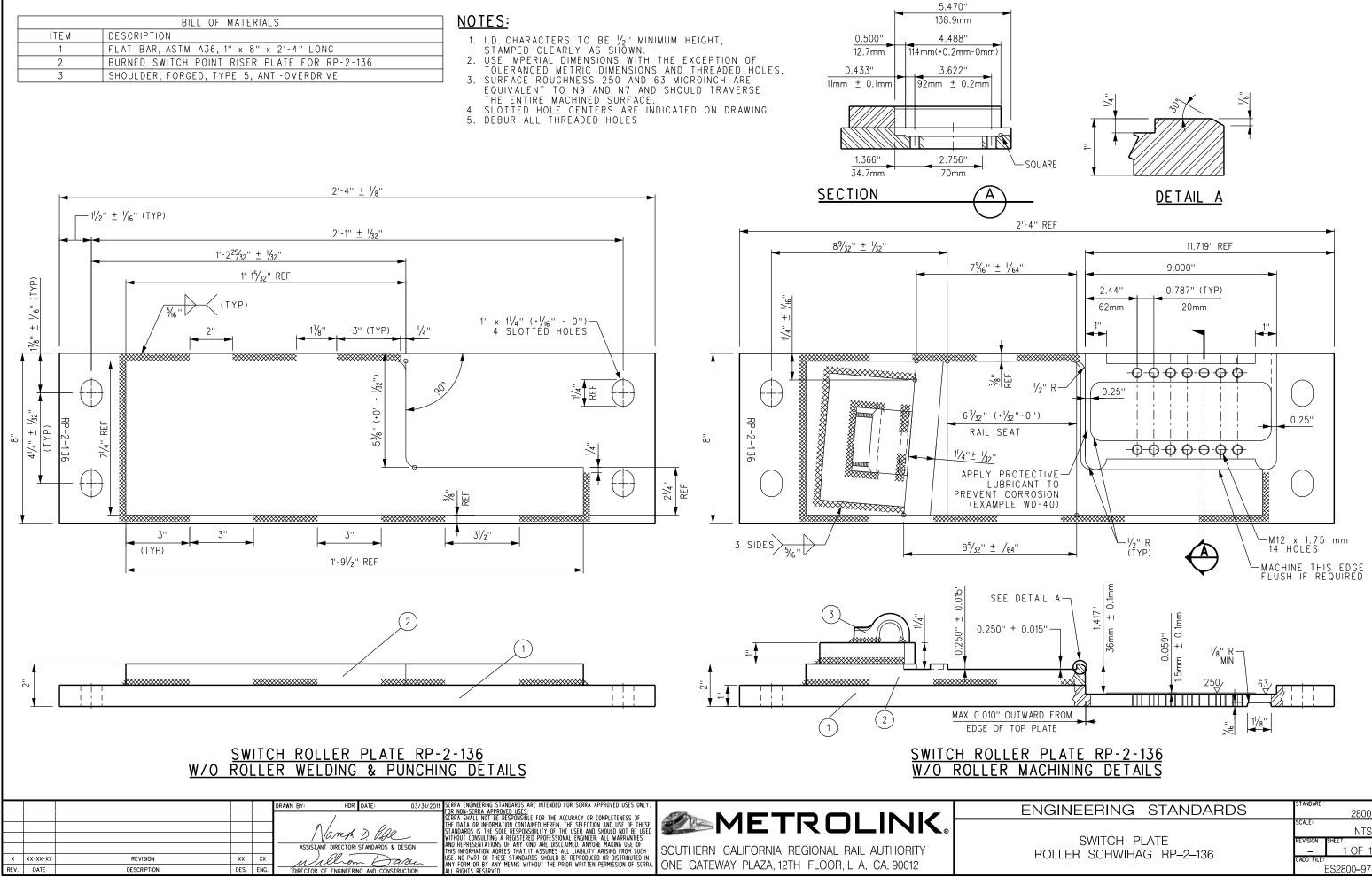
INFORM OR BY ANY MEANS WITHOUT THE PRIOR WRITTEN PERMISSION OF SCRRA.

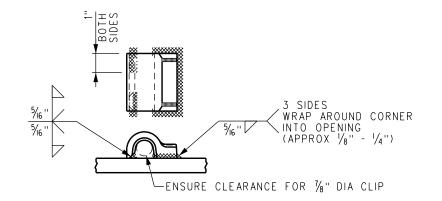
LL RIGHTS RESERVED.

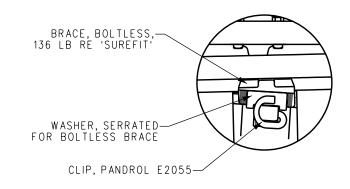


SOUTHERN CALIFORNIA REGIONAL RAIL AUTHORITY ONE GATEWAY PLAZA, 12TH FLOOR, L. A., CA. 90012

ENGINEERING STANDARDS 2800 NTS SWITCH PLATE 1 OF 1 ROLLER SCHWIHAG RP-1-136 ES2800-96

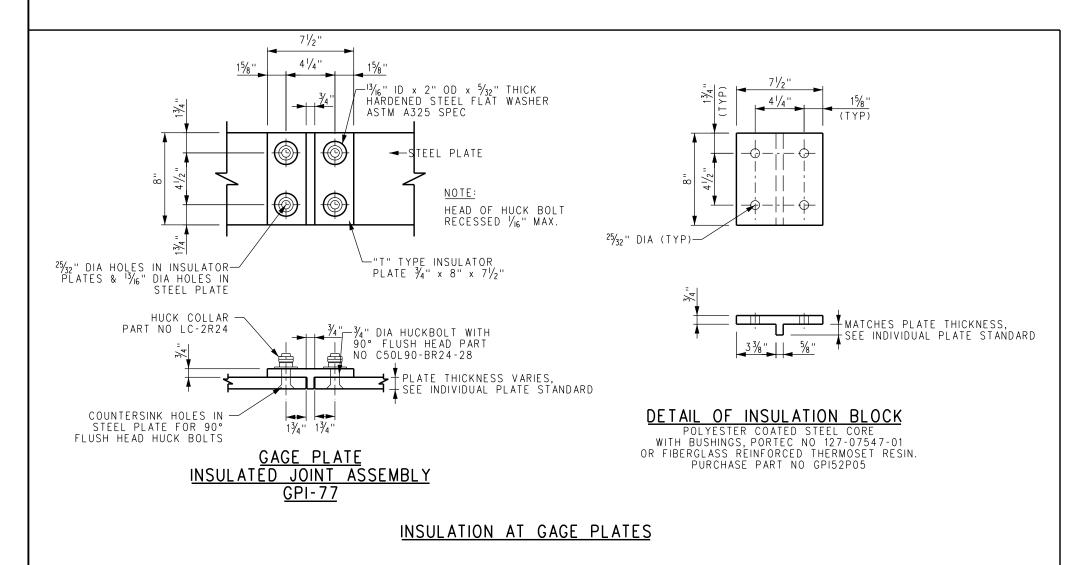






FORGED SHOULDER WELDING DETAIL

TYPICAL BOLTLESS BRACE ASSEMBLY



					DRAWN BY: A. CARLOS DATE: 03/31/2011 S	CRR
					/	OR CRR
						THE I
					/ Varen D. Vall	HTIN
					ASSISIANT DIRECTOR: STANDARDS & DESIGN	AND
Х	XX-XX-XX	REVISION	XX	XX		JSE.
REV.	DATE	DESCRIPTION	DES.	ENG.		ANY

Plot Driver=> S:\Plot Drivers\pdf.plt

Date Plotted: 10/5/2011 2:35:02 PM

CRRA ENGINEERING STANDARDS ARE INTENDED FOR SCRRA APPROVED USES ONLY. OR NON-SCRRA APPROVED USES. CRRA STRAIL NOT BE RESPONSIBLE FOR THE ACCURACY OR COMPLETENESS OF HE DATA OR INFORMATION CONTAINED HEREIN, THE SELECTION AND USE OF THESE TANDARDS IS THE SOLE RESPONSIBILITY OF THE USER AND SHOULD NOT BE USER THOUT CONSULTING A REGISTRED PROFESSIONAL ENGINEER. ALL WARRANTIES NO REPRESENTATIONS OF ANY KIND ARE DISCLAIMED. ANYONE MAKING USE OF HIS INFORMATION AGREES THAT IT ASSUMES ALL LIABILITY ARISING FROM SUCH SE. NO PART OF THESE STANDARDS SHOULD BE REPRODUCED OR DISTRIBUTED IN NY FORM OR BY AMY MEANS WITHOUT THE PRIOR WRITTEN PERMISSION OF SCRRA. LL RIGHTS RESERVED.

METROLINK

SOUTHERN CALIFORNIA REGIONAL RAIL AUTHORITY ONE GATEWAY PLAZA, 12TH FLOOR, L. A., CA. 90012

ENGINEERING STANDARDS	STANDARD 2800	
MISCELLANEOUS DETAILS	SCALE: NTS REVISION SHEET 1 OF 1 CADD FILE:	
	I ES2800–99	ı